



# Solar Star Light - II

• Panels Power: 60W - 160W

• Lumen: 5000LM - 20000LM















## Integrated Structure Design







ST2-40



ST2-60



ST2-80



ST2-100



ST2-160







# Hollow shell design

Timely heat dissipation, extend lifetime



### **Core Technologies**



#### **Patented appearance**

Integrated design of solar panel, microcomputer controller, lithium battery and high-efficiency LED light source



#### **Modular design**

Modular design of battery and LED chip, transportation, installation and maintenance are more economical and simple



#### **Proprietary control system**

Road Smart self-developed solar controller can adjust different working modes freely, unique control system with more functions, stability is more stronger; Option of microwave induction function to save power and have longer lighting time



#### The fourth generation of intelligent power control

Upgraded intelligent power control function to regulater reasonable discharge power according to intelligent judgment of recent weather conditions, support longer lighting time and more rainy days



#### Intelligent high-efficiency lamp chips

280pcs of 3030 lamp chips, optimized brightness, the whole lighting effeciency is greater than 160lm/w



#### Intelligent charge and discharge management

Double protection of charging and discharging by software and hardware, and intelligent equalization technology, cycle charging and discharging more than 2000 times



#### **Professional light distribution design**

Equipped with patented lens to make the irradiation area more uniform



#### **Indicator lights of battery capacity**

Indicator lights of battery capacity display the power of the lamp obviously, which is convenient to observe the charging and discharging of the lamp



#### Rotating angle design

The illumination area and angle of light can be adjusted reasonably according to the width of the road

### Remote Control

#### ST2-30/ST2-40

DEMO: No matter day or night, light "on" for 1 minute.
Only for test use

(△) OFF: Light "off", no matter day or night

L: At night, 100%-2hrs, 60%-3hrs, 20%-dawn

T: At night, 100%-3hr, 50%-3hrs, 30%-2hrs

M: At night,100% light when people come, 20% standby after 20 seconds

U: At night, 100%-3hrs, 50%-3hrs(Highlight mode)

#### ST2-60/ST2-80/ST2-100/ST2-160

DEMO: No matter day or night, light "on" for 1 minute.
Only for test use.

(b) OFF: Light "off", no matter day or night.

L: At night, 100%-2hrs, 70%-2hrs, 30%-dawn.

T: At night, 100%-1hr, 70%-2hrs, 40%-3hrs.

M: At night, 50%-1hr, 100%-3hrs, 30%-dawn.

U: 100%-1hr, 70%-3hrs, 50% light when people come, 20% standby after 20 seconds.

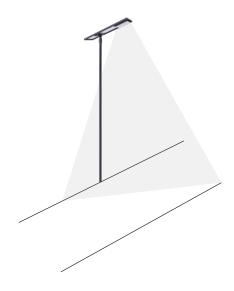


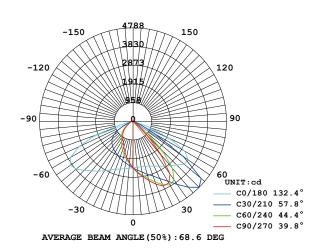
#### Note:

- 1. Default is L mode, once a certain mode was set successfully, it will be reserved until you change other modes with remote control.
- 2. U Highlight mode: Increase 30% on the original basis, mean 3H-130%, 3H-80%.

### **Light Distribution**

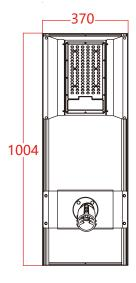
Luminous intensity distribution curves.

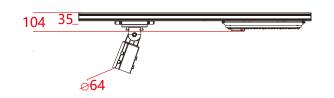




### Dimension

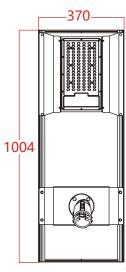
ST2-30

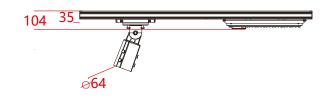






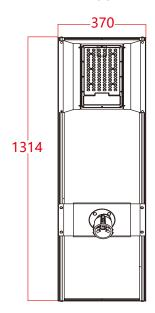
ST2-40

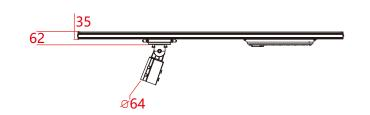






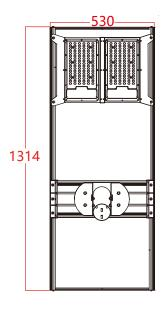
ST2-60

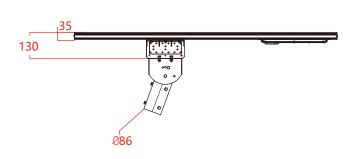






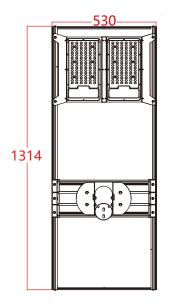
ST2-80

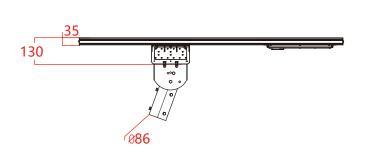


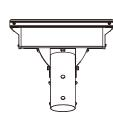




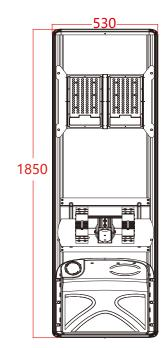
ST2-100







ST2-160








Туре	ST2-30	ST2-40	ST2-60	ST2-80	ST2-100	ST2-160		
Lamp head								
LED chip		140pcs		280pcs	280pcs	280pcs(5050)		
Luminous flux	5000lm	6000lm	10000lm	13000lm	15000lm	20000lm		
Beam angle	160°*60°							
Lifespan	50000hrs							
IP Rating	IP65							
Working temperature	-20°C~60°C (Charge above 0°C)							
Color temperature	3000-7500K							
CRI	Ra≥70							
SOLAR PANEL								
Power	60W/5V	60W/5V	80W/18V	110W/18V	110W/18V	160W/18V		
Voltage	5V 18V							
Solar cell efficiency	19%-22%							
Material	Monocrystalline silicon							
BATTERY								
Capacity	144WH/45AH	240WH/75AH	384WH/120AH	512WH/160AH	640WH/200AH	896WH/280AH		
Lighting time(full charged)	5-7 rainy days							
Lithium battery	LiFePO4							
INSTALLATION								
Top diameter of pole	58 mm	58 mm	58 mm	76 mm	76 mm	76 mm		
Mounting height	5-6M	6-7M	6-8M	8-10M	8-10M	10-12M		
Installation spacing	20-40M							

### Packing

Туре		Qty/ctn	Box Size(L*W*H)	Gross Weight
ST2-30	Lamp body+panel	2sets/ctn	1060*420*235mm	18.92kg
ST2-40	Lamp body+panel	2sets/ctn	1060*420*235mm	22.72kg
ST2-60	Lamp body+panel	2sets/ctn	1360*420*235mm	28.1kg
ST2-80	Lamp body+panel	1set/ctn	1360*575*200mm	26.46kg
ST2-100	Lamp body+panel	1set/ctn	1360*575*200mm	26.46kg

The packaging as shown below is for reference only, the actual packaging is subject to the specific product.



-----2sets/ctn(ST2-30) --------



# Application





