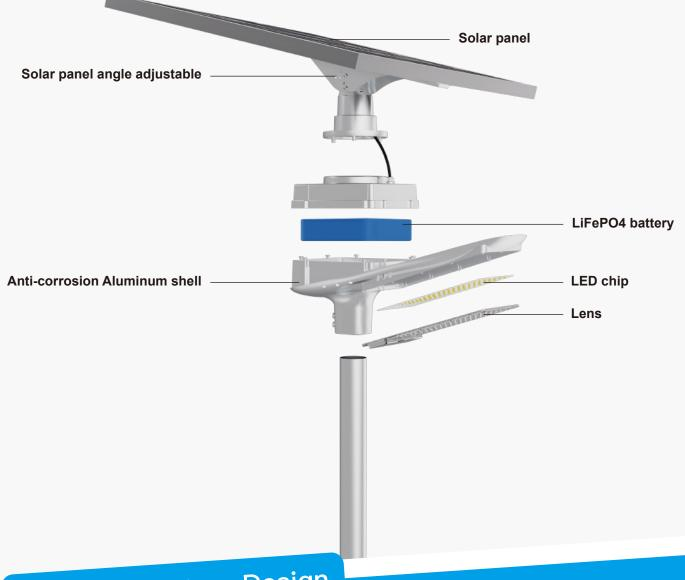


SOLAR SAILING LIGHT SERIES

Solar Sailing Light II Solar Sailing Light III

Watter

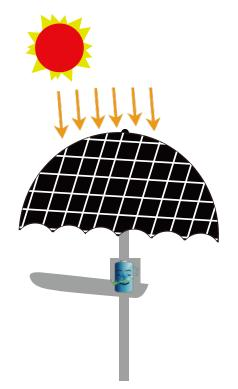




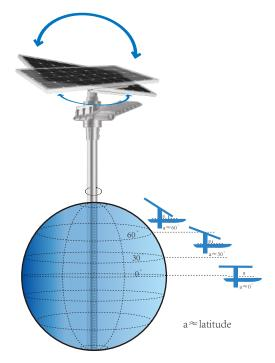
Unique Structure Design



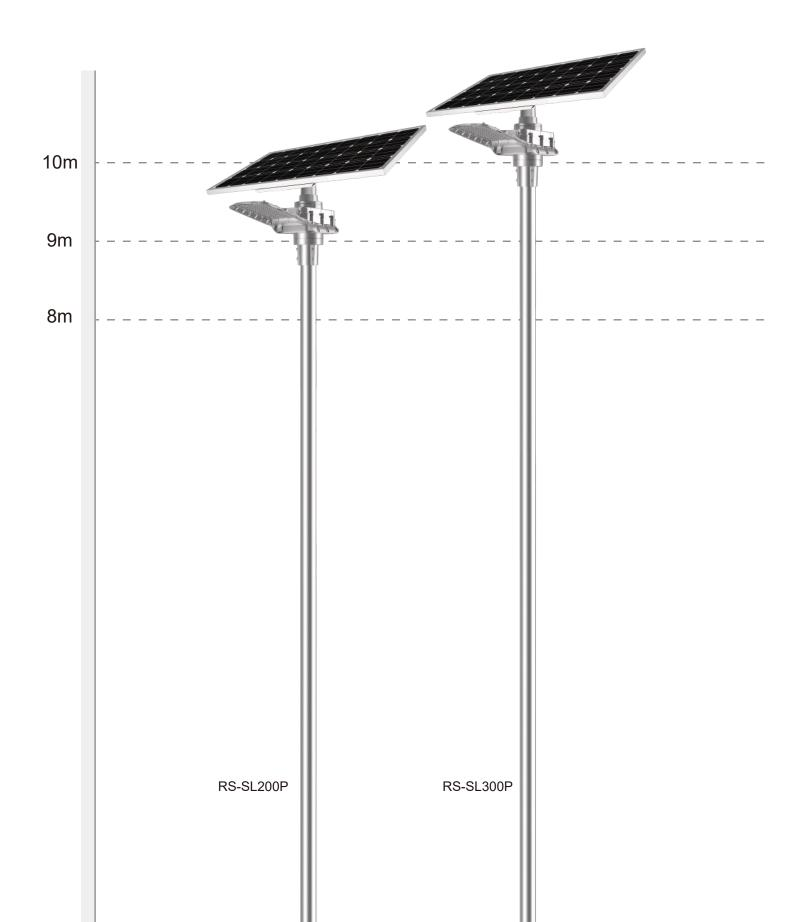
Solar panel looks like an umbrella to protect battery from high temperature and extend the lifetime. Perfectly solve heat dissipation.

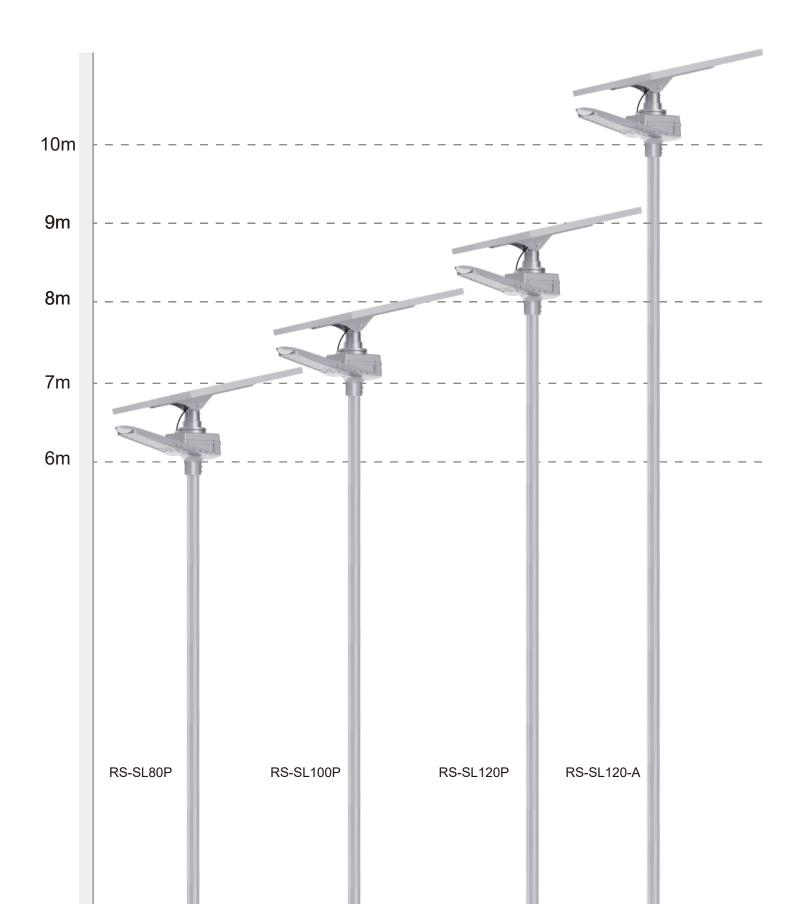


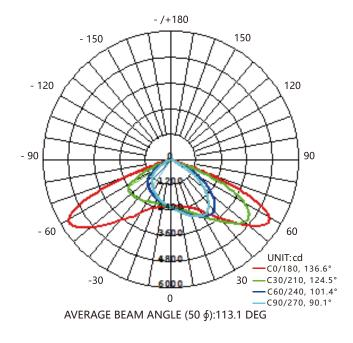
Solar panel can be adjustable manually in vertical and horizontal direction, ensure the maximum efficiency of solar energy.



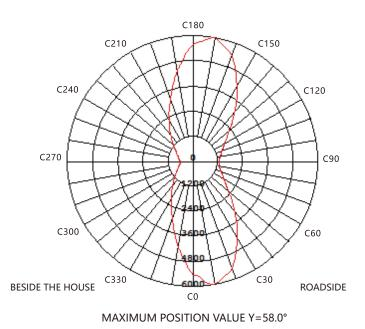
Light Post Installation Height Recommendation Diagram (Solar Sailing Light III)



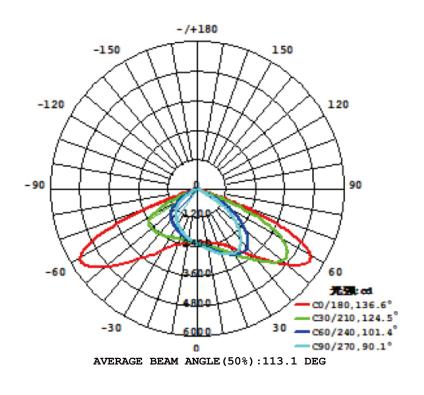




Luminous intensity distribution curves



Solar Sailing Light III



Solar Sailing Light II



MPPT Technology

MPPT is an advanced charge mode whose full name is Maximum Power Point Tracking function which can increase the energy utilization rate by 15% to 20% than the PWM controller.



Multi-Peak MPPT

Road Smart new patent solar controller adopts multi-peak MPPT technology, which can timely track the maximum power point and improve the conversion efficiency of solar panels.



IPC 5.0 Technology

Through 10years' experience, Road Smart upgraded highly precise 5.0 version IPC technology (intelligent power control 5.0). It will intelligently detect recent weather conditions, reasonably plan the discharge power to achieve more rainy days.



Dual Low-power Consumption

4pins plug technology to enables transportation power consumption less than 0.05mA, and circuit protection technology to enables the sleep power consumption in long-term t ransportation of storage will be at uA level, realizing worry-free storage for two years.



ICD Technology (Intelligent Charge and Discharge)

Using Grade A LiFePO4 battery with excellent safety performance. Road Smart's unique current equalization and dual protection (software and hardware) enable the battery's capacity remains at 90% after 2000 cycles. Lifetime is 4 times longer than that of lead-acid batteries.



High Efficiency LED Chips

Using high efficiency 140pcs of 5050 LED chips, optimized brightness, single lumen value>190lm/w, with the aluminum chip base makes excellent heat dissipation.



Battery Program Upgraded

Embedded single string control technology. More stable and longer lifespan.



Intelligent Power Control

Embedded intelligent monitoring 5.0 system, AI intelligently detecting recent weather conditions, reasonably plan the discharge power to acheive more rainy days.

6 working modes



- DEMO: No matter day or night, light "on" for 1 minute. Only for test use
- (b) OFF: Light "off", no matter day or night
- L: At night, 100%-2hrs, 60%-3hrs, 20%-dawn
- T: At night, 100%-3hrs, 50%-3hrs, 30%-2hrs.
- M: At night, 100%-3hrs, 50%-3hrs 刘
- U: At night, 100%-3hrs, 50%-3hrs(Highlight mode)

Note: 1. Default is L mode, can choose best mode according to different sunshine condition.

2. The three LED indicator lights will twinkle if modes changing successfully.

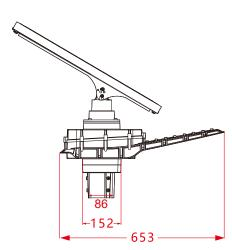
3. Once a certain mode was set successfully, it will be reserved until you change other modes with remote control.

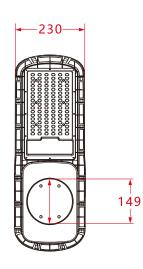
4. U Highlight mode: Increase 30% on the original basis, mean 3H-130%, 3H-80%.

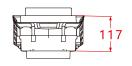
Product Dimension

Lamp Holder Size

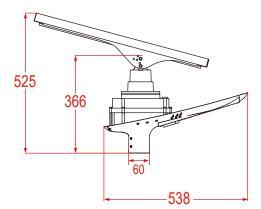
Solar Sailing Light III

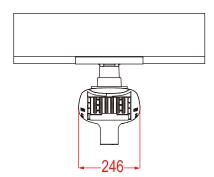


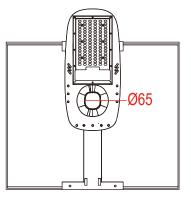




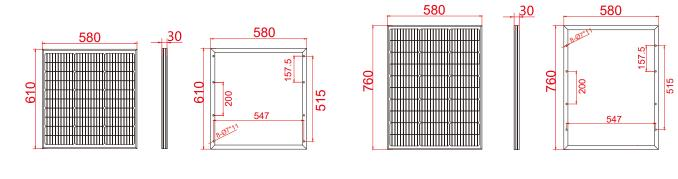
Solar Sailing Light II





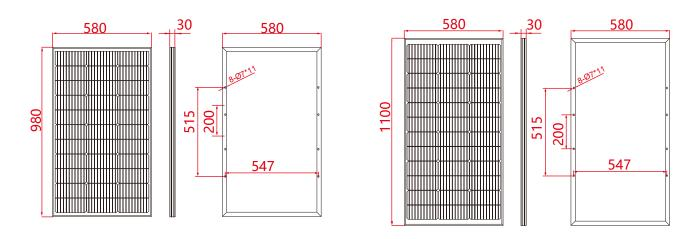


Solar panels





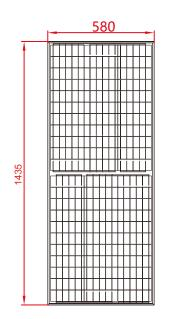
80W

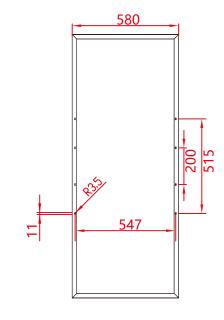




<u>30</u>

120W





150W

Technical parameter

Туре	RS-SL80P	RS-SL100P	RS-SL120P	RS-SL120-A	RS-SL200P	RS-SL300P		
Lamp head								
Light output	30W	40W	50W	60W	80W	100W		
LED chip	140pcs(3030) 140pcs(5050) 140pcs(5050)							
Luminous flux	4100-4300lm	6000-6300lm	6800-7200lm	8500-9000lm	11900-12600lm	13600-14400lm		
Beam angle	155°*55°							
Lifespan	50000hrs							
IP Rating	IP65							
Working temperature	-20°C~60°C (Charge above 0°C)							
Color temperature	3000-7500K							
CRI	Ra≥70							
SOLAR PANEL								
Power	60W	80W	80W	100W	120W	150W		
Voltage	6V 18V							
Solar cell efficiency	19%-22%							
Material	Monocrystalline silicon							
BATTERY								
Capacity	192WH	256WH	320WH	384WH	512WH	640WH		
Lighting time(full charged)	5-7 rainy days							
Lithium battery	LiFePO4							
INSTALLATION								
Top diameter of pole	60 mm					76 mm		
Mounting height	6-7M	7-8M	7-8M	8-9M	8-10M			
Installation spacing	20-40M							









Solar panel

lamp holder

Sleeve

Bracket

Integrated Design Concept






1: Solar panel assembly and fixation with 4 screws



2: Install and fix the solar panel bracket with 4 screws



3: Connect the solar panel to the lamp body with 3 screws

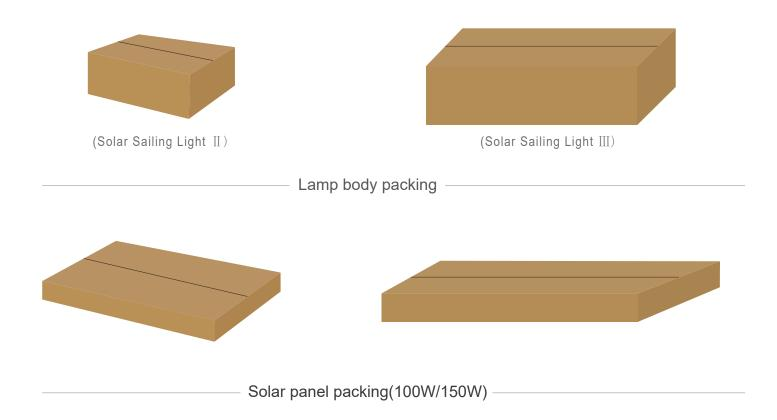


4: The lamp body and the lamp pole are connected and fixed with 4 screws

Packing

Туре		Qty/ctn	Box Size(L*W*H)	Gross Weight
	Lamp body	2pcs/ctn	680*410*280mm	7.4
RS-SL80P	60W panel	4pcs/ctn	690*535*120mm	5.6
RS-SL100P	Lamp body	2pcs/ctn	680*410*280mm	8.5
	80W panel	2pcs/ctn	845*745*80mm	7.5
RS-SL120P	Lamp body	2pcs/ctn	680*410*280mm	9.0
	80W panel	2pcs/ctn	845*745*80mm	8.0
RS-SL120-A	Lamp body	2pcs/ctn	680*410*280mm	9.0
	100W panel	2pcs/ctn	1090*755*80mm	8.0
RS-SL200P	Lamp body	1pc/ctn	720*310*280mm	11.36
	120W panel	2pcs/ctn	1190*660*80mm	
RS-SL300P	Lamp body	1pc/ctn	720*310*280mm	11.36
	150W panel	1pc/ctn	1410*755*65mm	12.62

The packaging as shown below is for reference only, the actual packaging is subject to the specific product.



Application





